## COMPARATIVE STUDY ON MECHANICAL PROPERTIES AND MICROSTRUCTURE OF BINARY ALUMINIUM ALLOY USING SAND AND GREEN SAND MOLDS

#### N.M.Ichwan, J.B.Shamsul, C.M.Ruzaidi and C.P.Faizul.

School of Materials Engineering, Universiti Malaysia Perlis (UniMAP) UniMAP's Academics Complex, Taman Muhibah,Jejawi 02600 Arau,Perlis

#### Abstract

Products of binary system especially for aluminium alloys and others binary are of great use.However,mechanical properties of these products are still low because of wrongly chosen the types of molds.Therefore, it is necessary to choose the correct type of molds that suitable and compatible for some kind of binary products.In this research paper, we would like to compare the results of cast product from sand mold and green sand mold for a type of aluminium binary alloy product.

Keywords:Non-ferrous alloys,Sand Moulding;Foundry Metallurgy

## Introduction

There are many types of non ferrous alloy such as aluminium alloy. Aluminium alloy are widely used because of its low density and also has good of mechanical properties. The products of aluminium alloy on the products made of iron and steel.. Besides that aluminium alloy are non corrosive or corrosion resistance.

Aluminium alloy is one of the few metals that can be cast by all of processes used in casting metals. The other processing in casting are permanent mold casting, sand casting, plaster casting , investment casting and continous casting. Other processes such as squeeze casting and hot isostatic pressing are also mentioned. Using of sand and green sand mold means to compare the mechanical properties.

## **Experiment and Discussion**

This study is about to analyze the mechanical properties and microstructure of aluminium alloy with sand and green sand mold process. The experiment was doing to show how the different mold will affect the aluminium properties. The testing that have done to show the different of properties tensile test, hardness and also flowability and microstructure. The result of chemical composition as shown as Table 1.

Elements	Percent (%)			
Aluminium	63.914			
Copper	26.227			
Manganese	9.859			

Table 1.Chemical composition of aluminium alloy

#### Flowability:

According to the flowability there are parameters that should be considered while doing a casting procsss such as type of mold and pouring temperature. For this used pouring temperature  $700^{\circ}$  C. The molds and and table of flowability as shown Fig 1; and Graph 1 Tensile strength shown as Graph 2; Table2 and Table 3 and Table 4.


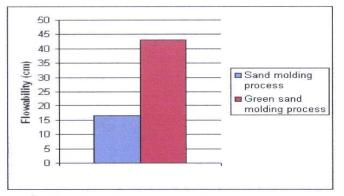


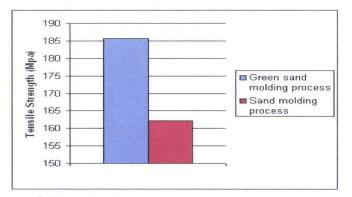
Figure 1 : Flowability mold. (a) Sand molding mold, (b) Green sand molding mold.



Graph 1 : Flowability graph of sand and green sand molding process

# **Tensile Strength**

The result of testing as Graph 2; Table 2 and Table 3.  $\backslash$ 



Graph 2: Graph tensile strength of send and green sand molding process

#### Table 2 Mechanical properties of Green sand Molding Process

Test	Tensile Strength (MPa)	Yield Strength (MPa)	Modulus Young (MPa)
T1	196.687	1311.958	2360.247
T2	175.208	1174.940	2102.494
T3	185.208	1274.946	2290.494
Average	185.701	1253.948	2251.078

## **Table 3 Mechanical Properties of Sand Molding Process**

Test	<b>Tensile Strength</b>	Yield Strength	Modulus Young
	(MPa)	(MPa	(MPa)
T1	151.878	2012.004	3645.057
T2	152.765	2198.449	3666.370
T3	181.878	2318.909	3712.075
Average	162.174	2176.454	3674.500

## Hardness

After inspect under light microscope sample were test with micro Vickers hardness The experimental results of hardness test as a function of dendrite spacing for Green sand molding process and sand molding process are shown in Table 4.

lest Load=0.03			
Test	Sand Molding	Green Sand Molding	
T1	45.90	41.50	
T2	47.40	43.70	
T3	48.34	46.00	
Average	47.34	43.73	

# Table 4 Vickers Hardness Test

# Microstructure

A part of tensile specimen was cut to small dimension for microscope analyzing sample preparation .After grinding, polishing and etching the sample was analyzing under light microscope and thevresult shown as figure below:The microstructure of aluminium alloy between both processes was having not many differences.



(a) 10x



(b) 10x

Figure (a) is microstructure of aluminium alloy of sand mold

Figure (b) is microstructure of aluminium alloy of green sand mold

# Conclusion

- 1. The different molding process of aluminium alloys casting resulting the differences mechanical properties.
- 2. Green sand mold is more toughtness than sand mold
- 3. Sand mold have more high hardness than green sand but more brittle.
- 4. Flowability of green sand mold was more good than sand mold.

# References

- 1. Forbord, B, Materials Science and Engineering A 415(2006) 12-20
- 2. Dahle, A.K., Cast Metal Res 9(1996) 103-112.
- 3. Pehlke,R.D,Summary of Thermal Properties for Casting Alloys andMold Materials,University of Michigan,NTISPB83-21100,December 1982.
- 4. The Science and Engineeringof Materials ,Fourth Edition ,Askeland Phule Chapter 13 Non ferrous Alloys,Pages 592-597